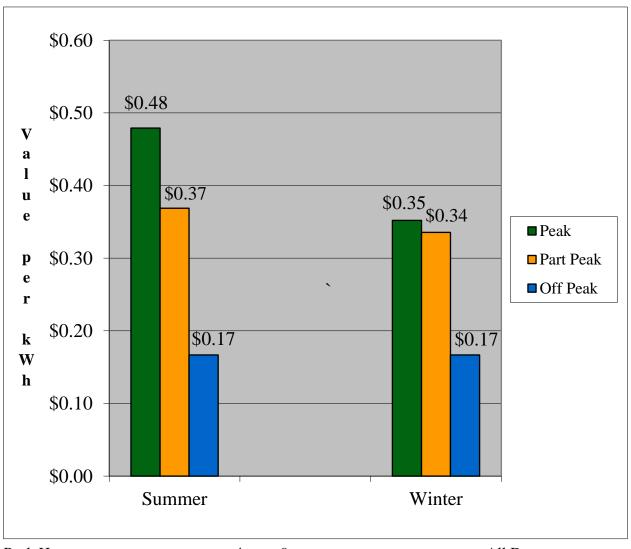


Monthly Electric Bill

Summer baseline basic electric (10.1 kWh/day, Territory X):				
Tier 1: Baseline	up to \$75	0 -	306 kWh	
Tier 2: 101 - 400% of Baseline	\$76 - \$357	307 -	1,224 kWh	
Tier 3: Over 400% of Baseline	over \$358	1,225+ kWh		

Winter baseline basic electric (10.9 kWh/day, Territory X):				
Tier 1: Baseline Tier 2: 101 - 400% of Baseline	up to \$80 \$81 - \$384		330 kWh 1,320 kWh	
Tier 3: Over 400% + of Baseline	over \$385	1,321+ kWh		

PGE EV2 Time-of-use Residential Rate Schedule, likely effective 10/1/2020



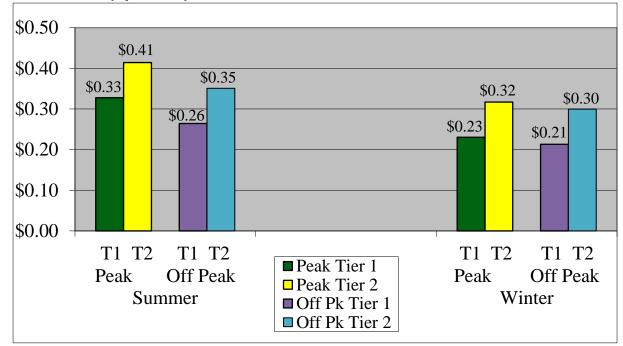
Peak Hours: 4 pm - 9 pm All Days

Partial-Peak Hours: 3 pm - 4 pm & 9 pm - 12 am All Days

Off-Peak Hours: 12 am - 3 pm All Days

Summer period is June 1 - Sept. 30 Winter period is Oct. 1 - May 31

PG&E ETOU (option C) Time-of-use Residential Rate Schedule, as of 10/1/20



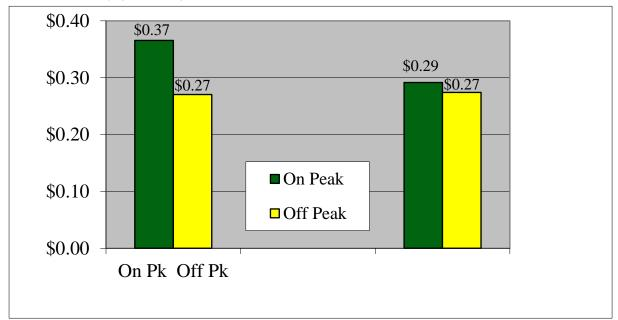
ETOU-C On-Peak Times

4 pm - 9 pm, every day

ETOU-C Off-Peak Times

All other times (includes holidays)

PG&E ETOU (option D) Time-of-use Residential Rate Schedule, as of 10/1/20



ETOU-D On-Peak Times
ETOU-D Off-Peak Times

5 pm - 8 pm, Monday - Friday All other times (includes holidays)

Summer period: June 1 - Sept. 30

Winter period: Oct. 1 - May 31

<u>Holidays</u>: New Year's Day, President's Day, Memorial Day, Independence Day, Labor Day, Veteran's Day, Thanksgiving Day and Christmas Day.